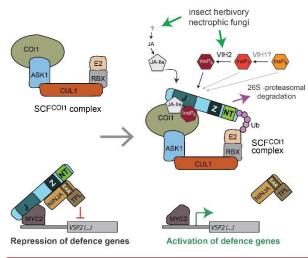
EBERHARD KARLS JNIVERSITÄT TÜBINGEN



Plants with Increased Pathogen Defences

Technology Description



In nature and in agricultural ecosystems, plants are under constant threat by a wide range of harmful pathogens and pests, including bacteria, fungi, oomycetes, nematodes, viruses and insect herbivores. Plants developed sophisticated strategies to perceive these attackers and to trigger effective immune responses.

We identified inositol pyrophosphates such as InsP₇ and InsP₈ as important co-factors of the plant jasmonate receptor (SCF^{COI1}) complex which triggers defences against necrotrophic fungi and insect herbivores.

Here we present strategies for strengthening plant defences against these attackers by increasing inositol pyrophosphates (InsP₇ and/or InsP₈).

Innovation

Up to now: The use of genetically modified (GM) plants that express Bt-toxins of Bacillus thuringiensis. A major problem with this strategy is the development of Bt-toxin-resistant insect populations. In addition, there is a lack of public acceptance of GM plants, and Bt-plants have been reported to also damage non-pest insects.

Now: GM plants with increased InsP7 and/or InsP8 induce the full range of plant endogenous defence strategies against pathogens. Alternatively, membrane permeable precursors of InsP7 and/or InsP₈ can be applied to non-GM plants and are processed into the active defence molecules by cell-endogenous hydrolytic activities.

Applications			
	Generation of GM plants in which the production of endogenous $InsP_7$ and/or $InsP_8$ is increased.		Increase of internal InsP ₇ and/or InsP ₈ in a non GM-approach by application of membrane permeable inositol pyrophosphate precursors.
	Advantages		
	Less risk of the occurrence of resistant pathogen populations.		Pyrophosphat precursors are processed to natural, biodegradable molecules. Long term side effects for the environement are not expected.
	Higher public acceptance of GM crops because of using endogenous plant defence mechanisms.		
	Requested Cooperation		IP Status

Requested Cooperation

Industrial licensing partner and collaborations

Patent Pending, Priority Date 2014-11-12

CONTACT

Dr Rolf Hecker Eberhard Karls Universität Tübingen **Technology Transfer Office** Keplerstraße 2 72074 Tübingen · Germany

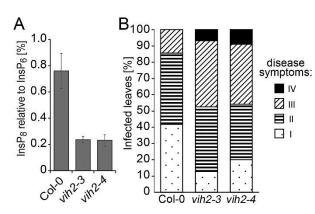
+49 7071 29 72639 rhecker@uni-tuebingen.de www.technologietransfer.uni-tuebingen.de

Dr. Gabriel Schaaf Eberhard Karls Universität Tübingen ZMBP, Plant Physiology Auf der Morgenstelle 32 72076 Tuebingen Germany

SCIENTIST

Experimental Data

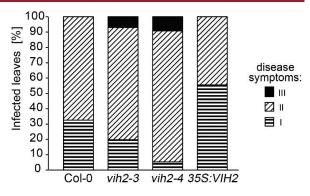
InsP₈ is Required for Resistance against Necrotrophic Fungi



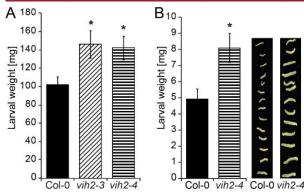
Arabidopsis thaliana plants (Col-0 ecotype) in which InsP₈ levels are reduced (*vih2-3* and *vih2-4* T-DNA insertion lines) as shown in (A) exhibit decreased defences against the fungal necrotroph *Botrytis cinerea* (B) indicating that InsP₈ is an important plant defence molecule against necrotrophic fungal pathogens. Disease symptoms were scored double blind-folded and are based on lesion diameter and colour: Class I (≤ 2 mm); Class II (≤ 2 mm with chlorosis); Class III (2-4 mm with chlorosis); Class IV (> 4 mm and chlorosis). Data analyses by Chi -square test (number of plants, n = 20), differences between Col-0 and the *vih2* lines are significant (P< 0.001).

Plants with Increased InsP₈ are more Resistant to Necrotrophic Fungal Pathogens

Arabidopsis thaliana plants (Col-0 ecotype) in which InsP₈ levels are reduced (*vih2-3* and *vih2-4* T-DNA insertion lines, see panel 1) show decreased defences also against the fungal necrotroph *Alternaria brassicicola* while an increase in InsP₈ (here by constitutive overexpression of the VIH2 kinase domain under control of the 35S promoter) renders plants more tolerant. This provides proof of concept that InsP₈ is an important plant defence molecule that can be used to increase plant resistance against necrotrophic fungal pathogens.



Inositol Pyrophosphate InsP₈ is Required for Resistance against Insect Herbivores

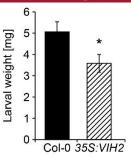


Arabidopsis thaliana plants (Col-0 ecotype) in which InsP₈ levels are reduced (*vih2-3* and *vih2-4* T-DNA insertion lines, see panel 1) show decreased defences against herbivorous insects as evidenced by increased larval weight of the small cabbage white butterfly, *Pieris rapae* (**A**), and the cabbage moth *Mamestra brassicae* (**B**), (n= 20; t-Test; * p < 0.02). This suggests that InsP₈ is an important plant defence molecule. Plant genotypedependent size differences of *M. brassicae* larvae are visualized by photographs on the right.

Plants with Increased InsP₈ are more Resistant against Insect Herbivores

Increase in InsP₈ (here by constitutive overexpression of the VIH2 kinase domain under control of the 35S promoter) shows increased plant defences against *Mamestra brassicae* caterpillars (n=20; t-Test; * p < 0.05). This provides proof of concept that InsP₈ is an important plant defence molecule that can be used to increase resistance against herbivorous insects.

REFERENCES



□ Laha D, Johnen P, Azevedo C, Dynowski M, Weiß M, Capolicchio S, Mao H, Iven T, Steenbergen M, Freyer M, Gaugler P, de Campos MKF, Zhen N, Feussner I, Jessen HJ, Van Wees SC, Saiardi A, and Schaaf G (2015). VIH2 Regulates the Synthesis of Inositol Pyrophosphate InsP8 and Jasmonate-Dependent Defenses in Arabidopsis. Plant Cell 27, 1082-97

□ Pavlovic I, Thakor DT, Bigler L, Wilson MSC, Laha D, Schaaf G, Saiardi A, Jessen HJ (2015). Pro-Metabolites of 5-diphospho-myo-inositol pentakisphosphate. Angew Chem Int Ed Engl, 54, 9622-6